## STRATEGIC PARTNERSHIP

#### "RESEARCHING FROM THE SCHOOL LIBRARY TO IMPROVE THE ENVIRONMENT"

### **PROJECT DURATION**

## 2 years from September 2015 to August 2017

### PARTNERS INVOLVED IN THE PROJECT

- SPAIN
- ITALY
- CROTIA
- HUNGARY
- OCZECH REPUBLIC
- ROMANIA
- TURKEY

# Initial questionnaire about the recycling

 The students under the guidance of teachers answered a set of questions related to the recycling.
 QUESTIONS

1. As a student do you think that recycling is useful for an individual?

2. Do you think it is useful to recycle for the environment?

3. Do you think it is useful to recycle for the country's economy ?

*4. Is there recycling facilities in your neighborhood ?* 

5. Is it easy to reach recycling facilities in your neighborhood ?

6.Do you use the recycle bins in your neighborhood ?

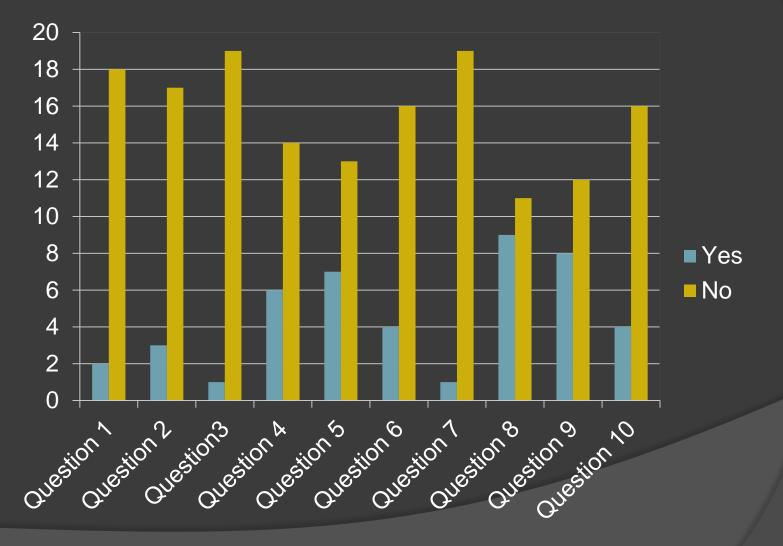
7. Do you sort out garbage at home ?

8. Do you buy a box of household waste that sort outs sold itself ?

9. Have you come across the posters or the board informed about recycling your current neighborhood ?

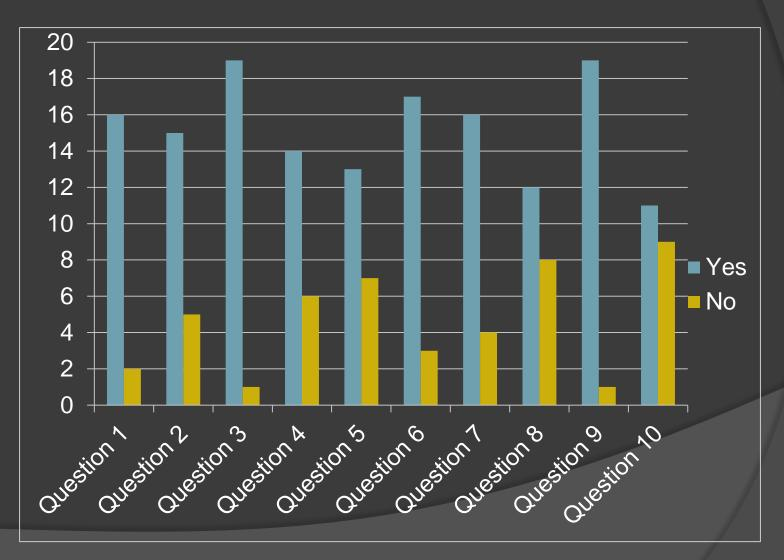
10. Are you an active participant in your neighborhood recycling campaign is initiated?

### <u>THE RESULTS OF THE INITIAL</u> QUESTIONNAIRE



 After carrying out the activities related to the protection of recycling the same questionaire was applied, this time a visible progress can be seen.

## THE RESULTS OF THE FINAL QUESTIONNAIRE



#### <u>WORLD WATER DAY CELEBRATIONS</u> 22 MARCH 2016




## <u>A LOGO FROM ONE OF OUR</u> <u>STUDENTS</u>











## ACTIVITIES ABOUT WORLD WATER DAY

1. Researching the world water day celebrations in different countries and in Turkey

2. Giving short explanations about world water day celebrations in their classes

3. Writing logos or symbols about the day

4. Paying more attention to use of school at school and at home

#### WORLD RECYCLING DAY CELEBRATIONS 17 MAY 2016



#### OUR VISIT TO THE RECYCLING CENTER



# ON THE WAY TO THE RECYCLING CENTER



#### Mr. Erdoğan Bayın, an expert on recycling, is explaining how to recycle to our students



## We are listening to the speech carefully



## A photo from the recycling center



#### TOY MUSICAL INSTRUMENTS FROM RECYCLED MATERIALS






















### <u>OBJECTS MADE FROM</u> RECYCLED MATERIALS

















#### OUR BIO GARDEN AT SCHOOL



# The students are having fun in the garden.







### We visited a school to see how they do recycling activities.





## Our students are sorting out waste.





# We had lunch at the school cafeteria.





#### OUR VISIT TO AN AQUARIUM



#### THANKS A LOT FOR YOUR ATTENTION 🙂

